

GENERATING SETS



WATER COOLED







| Service | | Standby | Prime |
|-----------------------|---------|---------|-----------|
| Power | kVA | 810 | 736 |
| Power | kW | 648 | 588,8 |
| Rated Speed | r.p.m | | 1500 |
| Standart Voltage | V | - | 400 / 230 |
| Rated At Power Factor | Cos Phi | | 0,8 |

GUCBIR Company with quality certification ISO 9001

GUCBIR gensets are compliant with EC mark which includes the following directives:

- 2006/42/CE Machinery safety.
- 2014/30/UE Electromagnetic compatibility.
- 2014/35/UE electrical equipment designed for use within certain voltage limits
- 2000/14/EC Sound Power level. Noise emissions outdoor equipment. (amended by 2005/88/EC)
- 97/68/EC Emissions of gaseous and particulate pollutants. (amended by 2002/88/EC & 2004/26/EC)
- EN 12100, EN 13857, EN 60204

Ambient conditions of reference according to ISO 8528-1:2005 normative: 1000 mbar, 25°C, 30% relative humidity. G2 class load acceptance in accordance with ISO 8528-5:2013





















GUCBIR JENERATOR SAN. ve TIC. LTD. ŞTİ.





SPECIFICATIONS





Alternator

Specifications

| Engine | | Prime | Alternato |
|---|-----|------------------|------------------|
| Rated Output | kW | 702 | Manufacturer |
| Manufacturer | | MAN | Model |
| Model | | D2842 LE 213 | Output Voltage |
| Injection Type | | Direct Injection | Frequency |
| Compression Ratio | | 15,5:1 | Automatic Voltag |
| Number of cylinder | | 12 V Type | Alternator Stand |
| Bore and Stroke | mm | 128x142 | Alternator Conti |
| Displacement | L | 21,97 | Power Factor |
| Cooling System | | Water Cooling | Number of Wire |
| Governor Type | | Electronic | Winding |
| Fuel Consumption 50% PRP | l/h | 50,00 | Protection Class |
| Fuel Consumption 75% PRP | l/h | 75,00 | Excition System |
| Fuel Consumption 100 % PRP | l/h | 103,00 | AVR Model |
| Fuel Consumption Standby | l/h | 118,45 | Performance - P |
| Total oil capacity including tubes, filters | L | 32 | |
| Total coolant capacity | L | 75 | |
| Voltage | ٧ | 24 | |
| Battery Capacity | А | 2x200 | |
| | | | |

| Atternator | | Specifications |
|---------------------------------|------|----------------|
| Manufacturer | | Maranello |
| Model | | M850 |
| Output Voltage | V | 230/400 |
| Frequency | HZ | 50 |
| Automatic Voltage Regulation | ±% | 0,5 |
| Alternator Stand By Power | kVA | 850 |
| Alternator Continuous Power | kVA | 672 |
| Power Factor | Cosq | 0,8 |
| Number of Wires | | 12 |
| Winding | | 2/3 |
| Protection Class | | IP23 / H |
| Excition System | | Self-excited |
| AVR Model | | SX440 |
| Performance - PF 0,8 / %75 Load | % | 88 |
| | | |

Prime Power (PRP):

According to ISO 8528-1:2005, Prime power is the maximum power which a generating set is capable of delivering continuously whilst supplying a variable electrical load when operated for an unlimited number of hours per year under the agreed operating conditions with the maintenance intervals and procedures being carried out as prescribed by the manufacturer. The permissible average power output (Ppp) over 24 h of operation shall not exceed 70 % of the PRP.

Emergency Standby Power (ESP):

According to ISO 8528-1:2005, Emergency standby power is the maximum power available during a variable electrical power sequence, under the stated operating conditions, for which a generating set is capable of delivering in the event of a utility power outage or under test conditions for up to 200 h of operation per year with the maintenance intervals and procedures being carried out as prescribed by the manufacturers. The permissible average power output over 24 h of operation shall not exceed 70 % of the ESP

Note:

All data based on operation to ISO 3046/1, BS 5514 and DIN 6271 standard reference conditions

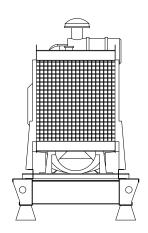


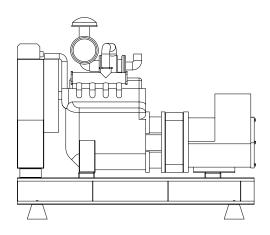






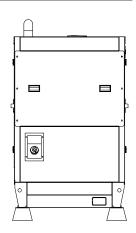
DIMENSIONS

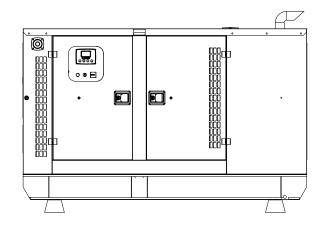




OPEN SET

| LxWxH | mm | 4000x2100x2100 |
|-----------|----|----------------|
| Weight | kg | 6500 |
| Fuel Tank | lt | 1200 |





CANOPIED

| LxWxH | mm | 5400x2100x2500 |
|-----------|----|----------------|
| Weight | kg | 8400 |
| Fuel Tank | lt | 1200 |

Sound Proof Canopy

- Special design for minimizing acoustic level.
- Galvanized steel construction further protected by polyester powder coat paint.
- Black finish stainless steel locks and hinges.
- Control panel viewing window in a lockable access door.
- Emergency stop push button (red) mounted on enclosure exterior.
- Lifting, drag and jacking points on base frame.
- Radiator fill via removable, flush mounted rain cap fitted with compression seal.
- Acoustic insulation with moisture-repellent and non-flammable material









CONTROL UNIT





Control Unit

D300 - DATAKOM

| 4-band GPRS modem (optional) | Internet Central Monitoring |
|------------------------------|--------------------------------|
| USB Device | SMS message sending |
| RS-232 (2400-57600baud) | E-mail sending |
| J1939-CANBUS | Free PC software: Rainbow Plus |
| Geo-locating through GSM | Modbus RTU |
| GPS support (RS-232) | · |

ATS PANEL

GUCBIR automatic transfer switches are reliable, rugged, versatile, and compact assemblies for transferring essential loads and electrical distribution systems from one power source to another. GUCBIR's contac - tor-based transfer switch is rated 40-3600A and can be supplied in separate enclosures for standalone applica - tions or can be supplied as an integral component Contactors inside the ATS panels are well known and internationally recognized brands such as ABB, SCHNEIDER, HYUNDAI and ANDELI.











GUCB'R

OPTIONAL EQUIPMENTS

Some Optional Equipments that GUCBIR provides with Generator Sets;

- Medium voltage alternator,
- Remote radiator applications,
- Automatic fuel filling system,
- Fuel tank, oil pan, dashboard, alternator, coil heaters,
- Alternator with double AVR and PMG,
- Synchronization systems, The generator output breaker,
- Grid-generator transfer switches,
- Accordance with the specific volume of demand-insulated cabins,
- Seismic solutions,
- Trailer,
- Remote monitoring.
- SMPS 12/24V 10A

Control Panel

- Datakom D500
- Datakom D700
- ComAp AMF9
- ComAp AMF25